



Medicinal plants and their economic value in Kakamega Forest Ecosystem: A case study of sustainable land/forest project in Western Kenya

S. O. Ojunga¹*, D. K. Langat², K. Owange³, J. Otuoma¹, G. Ayaga³, K. C. Muskiton⁴, M. Wanyiri⁵, M. Isack⁶

¹Kenya Forestry Research Institute, Lake Victoria Eco-region Research Programme P.O Box 5199 – 40108 Kisumu, Kenya, ²Kenya Forestry Research Institute, Rift Valley Eco-region Research Programme, P.O. Box 382-Londiani, Kenya, ³Kenya Agricultural Livestock Research Organization, Food Crop Research Institute, P.O. Box 278 -50400, Bosnia, Kenya, ⁴Kenya Forest Services, Nandi County Forest Conservator, Box 235-30300 Kapsabet, Kenya, ⁵Kenya Forest Service, Kakamega County Forest Conservator, Box 1233-50100 Kakamega, Kenya, ⁶Kenya Forest Service, Vihiga County Forest Conservator, Box 781-50300 Maragoli, Kenya

ABSTRACT

Forest Management of ecosystems plays a fundamental role in providing essential goods and services to rural communities. However, there has been a reduction in the natural forest cover due to resource utilization pressure. The pressure on forest resources is catalyzed by the expansion of markets for forest products, agricultural expansion and escalating poverty levels. An upsurge in the number of users of herbal medicine in urban and rural areas has increased the pressure on the forests, while modernization and change in lifestyle have led to the loss of traditional knowledge associated with medicinal plants utilization and conservation. No detailed economic evaluation of medicinal plants has been undertaken and the current illegal, unregulated and unreported exploitation of medicinal plants has led to overexploitation and loss of biodiversity. A better understanding of the abundance, distribution, uses and economic value of medicinal plants is important for the sustainable exploitation and conservation of forests. The study covered four forest blocks of Kakamega, North Nandi, South Nandi and Kibiri to determine plant species diversity, and their distribution in the disturbed and undisturbed areas of the forest; assess knowledge, utilization and economic estimate by willingness to-pay approach of medicinal plants to communities adjacent to the Kakamega Forest. Value chain analysis had been conducted for medicinal plants and forest user groups from Community Forest Association (CFA) had been trained in product development and access market were used in the study. Experimental Plot techniques were also used to gather ecological data on the frequency, density, diversity and distribution of the plants, whereas key informant interviews, focus group discussions and household interviews were utilized to gather information on ethnobotanical knowledge and household socioeconomic data. Thirty-two key species of medicinal plants were identified and used by local people around the Kakamega forest ecosystem. Forty-seven percent (47%) of these were trees, thirty four percent (34%) were shrubs, sixteen percent (16%) were herbs and climbers three percent (3%). Seventy percent (70%) of the medicinal plants were within the forest and thirty percent (30%) were outside the forest. The three most dominant families were Euphorbiaceae, Piperaceae and Fabaceae with leaves as the most common plant part used constituting 31 % (n=26) of the preparations, followed by roots with 20% (n=17), bark with 14% (n=14), fruits with 11 % (n=9), seeds having 11% (n=9), flowers 2% (n=2) and sap 2 % (n=3). The economic benefits generated from the medicinal plants within the forest ecosystem services in the Kakamega-Nandi landscape in terms of direct use value was about KES 601,918,256 (≈USD 5.19 million) per year, while indirect use value was KES 317,288,046 (≈USD 2.74 million) per year. Indigenous knowledge of the medicinal uses of the plants, their commercial aspects and distribution trends in the forest provision of wide scope for understanding relevant market systems may be tapped for decision support in rural health service planning, policy formulation for conserving the forest, tracking and mitigation of climate change impacts.

Revised: February 23, 2023 Accepted: February 24, 2023 Published: April 05, 2023

Received: December 09, 2022

***Corresponding author:** S. O. Ojunga E-mail: sojunga@kefri.org

KEYWORDS: Medicinal plants, Use values, Knowledge on medicinal uses

Copyright: © The authors. This article is open access and licensed under the terms of the Creative Commons Attribution License (http://creativecommons.org/licenses/by/4.o/) which permits unrestricted, use, distribution and reproduction in any medium, or format for any purpose, even commercially provided the work is properly cited. Attribution — You must give appropriate credit, provide a link to the license, and indicate if changes were made.

INTRODUCTION

Sustainable land and forest management have great potential to restore biodiversity, reduce environmental degradation, and assist smallholder farmers to achieve food, water and income security. The forests worldwide cover close to 31% of the earth's land area, and about 240 million people live in and around these forest ecosystems (World Bank, 2003; FAO, 2010). In Africa, forest ecosystems contribute about 17% of the world's forest land size and they are the source of livelihood for the adjacent communities (Schippmann et al., 2006). According to the United Nations, the world loses 4.7 million hectares of tropical forest every year while Kenya loses 12,000 hectares of forest each year. Despite all these threats, it is estimated that about 80% of the Asian and African population use traditional medicine and products derived from forests for their healthcare needs (Oyebode et al., 2016). In Africa, some of these plants are an essential source of curative, preventive remedies for various ailments (Sindiga, 1995; Villena-Tejada et al., 2021) and also for preventive therapy for human beings (Hassan, 2020). For decades, knowledge of medicinal plant species has existed in the majority of African cultures (Sindiga, 1995). In Uganda and Ethiopia, about 45 to 70 % of people are more likely to choose traditional medical care than conventional medicine (Tran et al., 2016). In Kenya the rural areas depend on traditional medicine for their healthcare needs (Owuor & Kisangau, 2006; Kigen et al., 2013) with plant medicine being practiced continuously long period (WHO, 2013). Furthermore in Kenya, 70% of the people use local homemade remedies as their first source of medicine, while more than 90% use plant related remedies at one time or another (Mbuni et al., 2020). Currently the Government of Kenya has taken steps of facilitating the restoration of forest resources and increase the forest cover to 52,276.43 km² under forest representing 8.83% up from 6% (MEF, 2022) with close to 3.6% of Kenya's Gross Domestic Product being derived from forests through direct and indirect contribution to the local and national economies (Republic of Kenya, 2014). Hence the need to conserve the Kakamega forest which is known to be the easternmost fragment of Guinea - Congolean lowland rainforest belt, stretching from Kenya across Uganda, East and Central Africa to the West African coast (Wagner et al., 2008). The Kakamega forest ecosystem is currently affected by agricultural encroachment which has led to large-scale degradation in recent years, characterized by illegal tree- felling and charcoal-burning firewood collection, forest grazing, and unsustainable harvesting practices like debarking trees. In Kakamega and Nandi forests, there is a very high demand for the forest products like firewood, grazing, herbal medicine, wild fruits, wild vegetables, bush meat, honey, charcoal, thatch grass and ecotourism. In addition, the current illegal, unregulated and unreported exploitation of medicinal plants may lead to overexploitation and loss of biodiversity with no detailed documentation of medicinal plants, their use and economic values. Hence the need for documentation of medicinal plants whose use has been growing in and the need to transform them into a commercial enterprise. This paper further presents the economic value of medicinal plants within the Kakamega forest as a way of demonstrating the linkage between conservation and sustainable utilization.

MATERIALS AND METHODS

Study Area

This study was done within four forest blocks and the adjacent communities living around the Kakamega forest ecosystem in Kenya. The area of ecosystems covered comprises three counties namely Kakamega, Vihiga and Nandi Counties in Kenya (Figure 1). Kakamega forest ecosystem covers a total area of 240 km² and holds about 450 species of trees, most of them indigenous. The ecosystem has dense indigenous forests covering 11,345 ha; semi-dense indigenous forest, cover 2,705 ha while plantations cover 832 ha, scattered trees, and glades cover 1,557 ha and cleared or cultivated areas cover 2,002 ha. At an average altitude of 1580m above sea level, the Kakamega forest receives more than 2000mm of rainfall per year. The mean temperature varies between 26-27°C while at night it is 13°C. The forest receives an average of 2080 mm of rain per year. Rainfall is bimodal with the heaviest fall in April and May (during the "long rains"), with a slightly drier June and a second peak of rain roughly in September to November (the "short rains"). January and February are the driest months. The forest hosts tree and shrub species of Congolean lowland forest affinities, including a number of endemic plant species, mostly ferns and orchids.

Design of Study

The study focused on four forest blocks of Kakamega, North Nandi, South Nandi and Kibiri to determine plant species diversity, and distribution; assess knowledge, utilization and economic estimate by willingness to-pay approach of medicinal plants to communities adjacent to the Kakamega Forest. The line transects were made with experimental plots done along each forest block to gather plant species data on frequency, density, diversity and distribution of the plants. The contingent valuation method (CVM) was applied to estimate local communities' willingness to pay (WTP) to support the conservation of Kakamega, Kibiri, Nandi North, and Nandi South forest ecosystems for medicine. CVM surveys were conducted according to guidelines suggested by Whittington (2002), Hanley et al. (2007), Ojeda et al. (2007) and Riera and Signorello (2013). In personal interviews, a hypothetical conservation scenario was described and respondents were asked to state their maximum contribution to a local fund to ensure the continued provision of services or the existence of the forest. The payment vehicle was an annual contribution to a community development fund. This payment vehicle was adopted because the local people in Kakamega, Nandi North, and Nandi South forest ecosystems often contribute to local community infrastructure projects; for example, school classrooms are funded through the "pool together" approach popularly known as Harambee. An openended value elicitation technique was adopted with a checklist of the amount on the questionnaire, and the respondent was asked to state the maximum amount he or she would be willing to pay for each of the services. To minimize the problem of free riding, the respondents were provided with a range of monetary values from KES 100 to KES 15,000. These values were derived from Focus Group Discussions on the minimum and maximum amounts local people could pay for voluntary contributions in local fund raising (Harambees). Frequency distributions for the maximum WTP for each service were determined. The mean and the median of the sample were computed using the descriptive functions in SPSS (IBM version 20). To obtain the aggregate population WTP, the sample mean was multiplied by the population size (Hanley *et al.*, 2007; Riera & Signorello, 2013). This is equivalent to the horizontal summation of individual willingness to pay across individuals who constitute the total population adjacent to the Kakamega, Nandi North, and Nandi South forest ecosystems.

The Bequest valuation equation:

$$V_b = \sum_i^n (W_b^* N_b)$$

 V_{b} - is the value of medicinal use; W_{b} - WTP, N_{b} - number of households in landscape (Ezebilo & Mattsson, 2010; Langat *et al.*, 2019).

Data Collection and Analysis

Primary data collected included the 1) local name of plant; 2) disease and condition treated by plant; 3) plant part (s) used for the treatment; 4) preparation method; 5) the indigenous, common and scientific name of the plants and their willingness to pay to conserve medicinal plants. The results were summarized in unidimensional tables to identify the medicinal plants that are most used by the respondents. The collected ethnomedicinal data were analyzed using different quantitative analyses, including relative frequency citation (F), Species prevalence (SP) use value (UV) of medicinal plants among communities living around the Kakamega ecosystem (Tardío & Pardo, 2008).

RESULTS AND DISCUSSIONS

Socio-economic Characteristics of Respondents

Among the 464 respondents interviewed in this study (Table 1), 57.8% (n=268) had primary education, secondary 28.4%, (n=132), college 6.0%, (n=28), university education 3.2% (n=15) and postgraduate education (0.4%, n=2) while those who had no education were 4.1% (n=19) of the total. Those who use medicinal plants were 96% (n=18) among those without education, primary 93% (n=248), Secondary 90% (n=119), tertiary level 89% (n=25), university degree 80% (n=12) and postgraduate 50% (n=1). The results (χ 2=20.2, p=0.45) indicates that education level was not statistically significantly associated to the usage of medicinal plants. The majority of females use medicinal plants (97%) compared to their male (89%).

Plant Parts used, Mode of Preparation, Dosage and Administration of Remedies

Leaves of the medicinal plants were the most commonly used plant part constituting 31 % (n=26) of the preparations, followed by roots with 20% (n=17), bark with 14% (n=14), fruits with 11 % (n=9), seeds having 11% (n=9), flowers 2% (n=2) and sap 2 % (n=3) (Figure 2).

Complete information about each plant species includes botanical name, family, common name, part used, either utilized to treat human or animal diseases or both, and their recipes are listed in Tables 2 and 3.

Taxonomic Diversity, Life Forms and Plant Medicinal Applications

Thirty-two key species of medicinal plants were identified and used by local people around the Kakamega forest ecosystem. The thirty-two plant species with medicinal values were found to be distributed within 24 plant families (Figure 3).

Variable	Categories	Use Medicina	Use Medicinal plants (%, n)		
		Yes	No		
Level of education (%)	Basic primary	92.5 (248)	7.5 (20)	20.2 (0.45)	
	Secondary	90.1 (119)	9.9 (13)		
	College	89.3 (25)	10.7 (3)		
	University undergraduate	80 (12)	20 (3)		
	Post graduate	50 (1)	50(1)		
	None	96 (18)	4 (1)		
Gender (%)	Male	88.8 (301)	11.2 (38)	7.4 (0.11)	
	Female	96.9 (121)	3.1 (4)		
Age (Mean Year)	18-35	34 (24)	66 (46)	72.1 (0.17)	
	36-60	54 (134)	46 (114)		
	60+	70 (102)	30 (44)		
Occupation (%)	Farming	91.1 (296)	8.9 (29)	20.2 (0.45)	
	Livestock rearing	96.7 (269)	3.3 (9)		
	Formal employment	75 (42)	25 (14)		
	Business	90.6 (210)	9.4 (22)		
	Juakali	90.6 (42)	9.4 (4)		
	Forest products	89.0 (186)	11.0 (23)		

Table 1: Socio-demographic characteristics of respondents that used medicinal plants for the treatment or prevention of various diseases/ailments within Kakamega Forest Ecosystems

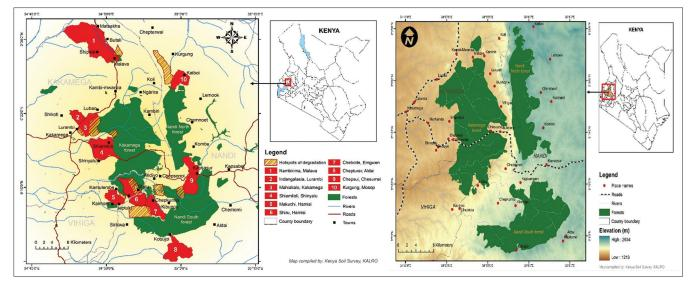


Figure 1: Study is Map of the Kakamega Forest Ecosystem

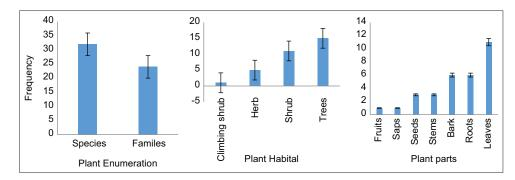


Figure 2: Plant numeration, habitat and parts used by the Communities around Kakamega Forest Ecosystem

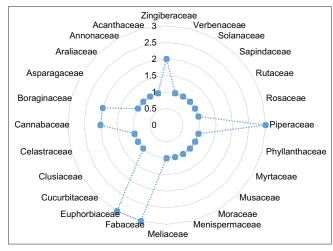


Figure 3: Distribution of medicinal plant species according to their numbers per family in the study area

Forty-seven percent (47%) of these were trees, thirty-four percent (34%) were shrubs, sixteen percent (16%) were herbs and climbers three percent (3%) (Figure 2). Seventy percent (70%) of the medicinal plants were within the forest and thirty percent (30%) were outside the forest.

Total Annual Economic Value of Medicinal Plants Extracted by Households

The annual economic values were based on the willingness to pay methods which provide strict measures of economic values, which are based on peoples' willingness to pay for a product or service. This is equivalent to the horizontal summation of individual willingness to pay across all who constitute the total population adjacent to Kakamega, Nandi North, and Nandi South forest ecosystems. The monetary value for the local community on medicinal plants in terms of direct-use value for communities in Kakamega, North Nandi, and South Nandi was aggregated to the value of \approx KES 0.6 billion and the indirect use value as \approx KES 0.3 billion (Table 4).

CONCLUSIONS

In conclusion, there it is evidenced from the study that there is sufficient indigenous knowledge among the community around the Kakamega forest about medicinal plant species. These medicinal plant species contribute not only to the sustainable provision of community health care but also have a high potential for economic well-being at the household level if conserved. Further its shows that much of this knowledge is still held mainly by a few elderly people and with the growing

Table 2: Common medicinal plants consumed by communities around Kakamega forest Ecosystems	Table 2: Common medicinal	plants consumed by	communities around	Kakamega forest Ecosystems
--	---------------------------	--------------------	--------------------	----------------------------

Botanical name	Family	Common Name	Part (s) used	Medicinal therapeutic uses	Diseases/conditions Targeted	
Piper umbellatum	Piperaceae	Cordoncillo	Leaves, roots and stems	Leaves Root decoction	Ear problem, boils and burns. Jaundice, Malaria, Urinary and kidney problems, syphilis and gonorrhea.	
				Stem	Expel tapeworms	
Dracaena fragrans	Asparagaceae	Corn Palm	Leaves and roots.	Leaves Roots	Used as blood purifier, stomachache and dysentery. A decoction of roots to treat	
				10005	gonorrhea.	
Piper capense	Piperaceae	Wild pepper	Leaves	Aerial parts are used to treat epileptic attacks	throat, fever, stomach-ache, epileptic	
Desmodium repandum	Fabaceae	tick-trefoil	Roots	Plant is used in combination with other	Stomach problem	
Trichilia emetica	Meliaceae	Banket	Leaves, barks,	diuretic substances Oil extracted from the	Treating skin diseases	
	Wenaceae	mahogany	seeds, fruits, bark	seeds and is used to moisturize the skin	Treating skin discuses	
				Bark soaked in water Decoction of barks and roots	Treating intestinal ailments Remedy for colds and pneumonia	
				Decoction of roots	Treatment of infertility	
Annona senegalensis	Annonaceae	African custard-apple	Leaves, bark, fruits, Stem- and	Bark and roots mixed with water	Vomiting, dysentery, respiratory	
			root-barks	Leaves Bark	Treatment of pneumonia Treatment of warms, diarrhea, toothaches, healing of wounds	
				Roots	Treatment of dizziness, indigestion and chest colds	
Antiaris	Moraceae	Sacking tree	Seeds, fruits,	The bark yields a latex	festering wounds and snakebites,	
toxicaria			leaves and bark	applied to cuts, wounds and skin complains.	antidysenteric	
				Bark as an anodyne Fruits	Treatment of hepatitis Are rich in vitamins	
Acanthus eminens	Acanthaceae	Bear's breeches	Leaves, roots and other <i>parts</i>	Infusion of Acanthus leaves	Used for backache, skin diseases, coughs, eye infections, wounds and diarrhea.	
				Leave paste	Snake bites	
Ensete ventricosum	Musaceae	wild banana	corm, seed, and stem	Decoction of pounded leaves taken to stimulate labor.	Treat liver and miscarriage problems.	
Aframomum	Zingiberaceae	Pepper Coast	Fruit, roots and	Root is a pungent, seeds	Deworming. stomach ache and	
melegueta			seeds	help to reduce and relief from nausea	diarrhea	
				Seeds	Cardiovascular disease, diabetes and inflammations.	
Prunus africana	Rosaceae	African cherry	Bark and leaves	Bark for treatment and leaves are used as an	Allergy and prostate cancer	
				inhalant for fever Bark extracts	Chest infections and diarrhea	
Albizia gummifera	Fabaceae	Peacock flower	roots, bark, leaves and pods	Bark infusion	Treatment of malaria, treatment of headache, treatment of scabies, bark maceration body wash, and drink to treat	
				Roots and leaves are	Psoriasis Used to treat diarrhea and eye	
Clausena anisata	Rutaceae	Perdepis	leaves or roots	purgative Leaves and roots are taken for colds, rheumatism and arthritis	troubles. Influenza and headache	
Maytenus heterophylla	Celastraceae	Common spike-thorn	roots, barks and leaves	Eaten as a vegetable	Snake bite, respiratory diseases. Inflammation, microbial affections and topical application for healing wounds.	

(Contd...)

Table 2: (Continued)

Botanical name	Family	Common Name	Part (s) used	Medicinal therapeutic uses	Diseases/conditions Targeted
Cassia didymobotrya	Fabaceae	Candelabra Tree	leaves and young stems	Fresh leaves boiled in water for 30 minutes and taken	Cattle skin disease
				Decoction/infusion from the leaves, stems and roots	Are drunk as a laxative and purgative for the treatment of abdominal pain, ringworms and malaria
Croton megalocarpus	Euphorbiaceae	croton tree	bark, seeds, roots and leaves	bark is taken as a vermifuge, Sap from leaves and young twigs applied to wounds	Tuberculosis, whooping cough, pneumonia, wound clotting
Peponium vogelii	Cucurbitaceae	Peponium	fruits, stem, root, seed and flowers	The dried, powdered leaves are rubbed into scarifications when treating leprosy	Syphilis
Croton macrostachyus	Euphorbiaceae	Croton	leaves, bark, seeds, roots	boiled leaf decoction is drunk	Mumps
Stephania abyssinica	Menispermaceae	Stephania	roots, leaves	sap is taken with milk as an emetic to relieve	Aphrodisiac, chest pain and heart complaints
Allophylus abyssinicus	Sapindaceae	Forest velvet false-currant	Roots, leaves , Fruits	Roots are grated and eaten in small quantity	Coughs and rheumatism
Piper guineense	Piperaceae	Ashanti pepper	Fruits, leaves	The roots are chewed and the juice swallowed as aphrodisiac	Used as aphrodisiac
Trema orientalis	Cannabaceae	Charcoal Tree	Bark and leaves	Both bark and leaf decoctions are used as a gargle, inhalation, drink, lotion, bath or vapour bath	Coughs, sore throat, asthma, bronchitis, gonorrhea, yellow fever, toothache
Harungana madagascariensis	Clusiaceae	Haronga	Bark, sap and gum	Sap expressed from the inner bark is taken slightly warmed as a purgative	Skin complaints and conditions where blood is manifest.
Bridelia micrantha	Phyllanthaceae	Coast Goldleaf	Roots, Back Leaves and sap	The bark, roots are boiled to make a soup for treating diarrhea	Treat burns, wounds, venereal diseases, tapeworm, diarrhea and toothache.
Celtis gomphophylla	Cannabaceae	Gommopyhlla	Roots and leaves	Root is decoction to treat fever and menstrual pains	Cardiovascular disorders
Cordia africana	Boraginaceae	Cordia	Leaves, root and bark	wood-ash, mixed with butter, is applied to certain skin-troubles	headache, nose bleeding, dizziness and vomiting during pregnancy, and worms, gonorrhea and skin rushes
Lantana camara	Verbenaceae	Lantana	Leaves, root, flowers	A decoction of the dried flowers, roots, roots	skin itches, as an antiseptic for wounds, leprosy and scabies
Eucalyptus saligna	Myrtaceae	Sydney Blue Gum	Trunk, leaves	Kino resin can be Diluted taken internally as an effective treatment for dysentery,	Dysentery, gargle and mouthwash to treat relaxed throat, loose teeth
Markhamia lutea	Bignoniaceae	Siala	Leaves, bark, roots	leaves and bark are pounded up with citron juice to a paste, and the liquid is expressed for use as a lotion	Skin-affections, sores and itch, eye problem, throat problem
Neoboutonia macrocalyx	Euphorbiaceae	Neoboutonia	Stem and bark	Bark is used to treat headache and fever	Malaria, liver problems, fever
Polyscias fulva	Araliaceae	Polyscius	Bark, leaves	bark is taken for the treatment of fever and malaria,	Malaria, fever and mental illness
Solanum incanum	Solanaceae	Bitter Apple	leaves, roots or fruits	leaves, roots or fruits are used in decoction, or the roots are chewed or the sap swallowed	sore throat, angina, stomach-ache, colic, headache, painful menstruation, liver pain and pneumonia and rheumatism

Table 3: Ethnomedicinal plants species, families, ecological status, and other indices

Botanical name	Family	Common Name	Life forms	(F)	SP	UV
Croton megalocarpus	Euphorbiaceae	croton tree	Tree	26	13.0	0.52
Piper guineense	Piperaceae	Ashanti pepper	Climber	25	12.5	0.50
Antiaris toxicaria	Moraceae	Sacking tree	Tree	17	8.5	0.34
Polyscias fulva	Araliaceae	Polyscius	Tree	14	7.0	0.28
Piper umbellatum	Piperaceae	Cordoncillo	Shrub	13	6.5	0.26
Prunus africana	Rosaceae	African cherry	Tree	13	6.5	0.26
Solanum incanum	Solanaceae	Bitter Apple	Herb	10	5.0	0.20
Piper capense	Piperaceae	Wild pepper	Shrub	9	4.5	0.18
Trema orientalis	Cannabaceae	Charcoal Tree	Tree	9	4.5	0.18
Aframomum melegueta	Zingiberaceae	Pepper Coast	Herbs	7	3.5	0.14
Cordia africana	Boraginaceae	Cordia	Tree	6	3.0	0.12
Dracaena fragrans	Asparagaceae	Corn Palm	Shrub	5	2.5	0.10
Neoboutonia macrocalyx	Euphorbiaceae	Neoboutonia	Tree	5	2.5	0.10
Albizia gummifera	Fabaceae	Peacock flower	Tree	4	2.0	0.08
Harungana madagascariensis	Clusiaceae	Haronga	Shrub	4	2.0	0.08
Eucalyptus saligna	Myrtaceae	Sydney Blue Gum	Tree	4	2.0	0.08
Desmodium repandum	Fabaceae	tick-trefoil	Herbs	3	1.5	0.06
Trichilia emetica	Meliaceae	Banket mahogany	Tree	3	1.5	0.06
Acanthus eminens	Acanthaceae	Bear's breeches	Shrub	3	1.5	0.06
Celtis gomphophylla	Cannabaceae	Gommopyhlla	Tree	3	1.5	0.06
Markhamia lutea	Bignoniaceae	Siala	Tree	3	1.5	0.06
Peponium vogelii	Cucurbitaceae	Peponium	Herbs	2	1.0	0.04
Maytenus heterophylla	Celastraceae	Common spike-thorn	Shrub	2	1.0	0.04
Lantana camara	Verbenaceae	Lantana	Shrub	2	1.0	0.04
Annona senegalensis	Annonaceae	African custard-apple	Shrub	1	0.5	0.02
Ensete ventricosum	Musaceae	wild banana	Herbs	1	0.5	0.02
Clausena anisata	Rutaceae	Perdepis	Shrub	1	0.5	0.02
Cassia didymobotrya	Fabaceae	Candelabra Tree	Shrub	1	0.5	0.02
Croton macrostachyus	Euphorbiaceae	Croton	Tree	1	0.5	0.02
Stephania abyssinica	Menispermaceae	Stephania	Shrub	1	0.5	0.02
Allophylus abyssinicus	Sapindaceae	Forest velvet false-currant	Tree	1	0.5	0.02
Bridelia micrantha	Phyllanthaceae	Coast Goldleaf	Tree	1	0.5	0.02

F = Frequency, SP = Species Prevalence and UV = Use Value

Table 4: Total annual economic value of forest products by households per yea

Use Values	Kakamega	Nandi North	Nandi South	Kibiri	Total
Monetary value of local communities' consumptive use	309,386,463	158,740,728	3,898,934	129,892,131	601,918,256
Indirect use values	65,877,550	67,065,170	115,777,695	68,567,631	317,288,046
Total Value	375,264,013	225,805,898	119,676,629	198,459,762	919,206,302

interest; unlocking such knowledge from the control of a few to the wider population through an "accelerated" social construction process such as through sustained public awareness campaigns, should be encouraged. The indigenous knowledge of medicinal plants has a very high potential for boosting economic empowerment of the counties and local community surrounding the forest ecosystems hence the need to the conservation of medicinal plants from exhaustive utilization in-situ and ex-situ.

AUTHOR CONTRIBUTIONS

All authors conceived and designed the field study protocols; S. O. Ojunga, K. Owange, K. C. Muskiton, M. Wanyiri & M. Isack collected field data; while D. K. Langat, S. Ojunga and J. Otuoma analyzed the data; all the authors contributed to the write-up.

CONFLICTS OF INTEREST

The authors declare no conflict of interest.

ACKNOWLEDGMENTS

We are grateful to KALRO-AGRA SLM/SFM Project for supporting this study. We thank the County Government of Kakamega, Vihiga and Nandi, Kenya Forestry Staff and Community Forest (CFAs) members for their support during field data collection. We are also grateful to the local community forest users and other respondents who participated by sharing their knowledge in the study.

REFERENCES

Ezebilo, E. E., & Mattsson, L. (2010). Socio-economic benefits of protected areas as perceived by local people around Cross River National Park, Nigeria. *Forest Policy and Economics*, *12*(3), 189-193. https://doi. org/10.1016/j.forpol.2009.09.019

- FAO. (2010). *Global Forest Resources Assessment 2010 Main Report*. Rome. Retrieved from http://www.fao.org/docrep/013/i1757e/i1757e.pdf
- Hanley, N., Shogren, J. F., & White, B. (2007). *Environmental Economics: In Theory and Practice*. New York, USA: Palgrave Press.
- Hassan, B. A. R. (2020). *Medicinal Plants Use in Prevention and Treatment of Diseases*. London, UK: IntechOpen. https://doi.org/10.5772/

intechopen.83104

- Kigen, G. K., Ronoh, H. K., Kipkore, W. K., & Rotich, J. K. (2013). Current trends of traditional herbal medicine practice in Kenya: a review. *African Journal of Pharmacology and Therapeutics*, 2(1), 32-37.
- Langat, D., Cheboiwo, J., Okoth, S., Kipsat, J., Kisiwa, A., Kagombe, J., Gatama, S., Guzha, A., Smith, N., Kanyanya, E., DeMeo, D., Kerkering, J., & Doud, B. (2019). *The Value of Ecosystem Services* of Kakamega Forest Complex, Nandi North Hills, and Nandi South. Nairobi, Kenya: Ministry of Environment and Foresty.
- Mbuni, Y. M., Wang, S., Mwangi, B. N., Mbari, N. J., Musili, P. M., Walter, N. O., Hu, G., Zhou, Y., & Wang, Q. (2020). Medicinal Plants and Their Traditional Uses in Local Communities around Cherangani Hills, Western Kenya. *Plants*, 9(3), 331. https://doi.org/10.3390/ plants9030331
- MEF. (2022). Goverment of Kenya Forest status report in Kenya. Nairobi: Republic of Kenya.
- Ojeda, M. I., Mayer, A. S., & Solomon, B. (2007). Economic valuation of environmental services sustained by water flows in the Yaqui river delta. *Ecological Economics*, 65(1), 155-166. https://doi.org/10.1016/j. ecolecon.2007.06.006
- Owuor, B. O., & Kisangau, D. P. (2006). Kenyan medicinal plants used as antivenin: a comparison of plant usage. *Journal of Ethnobiology and Ethnomedicine*, *2*, 7. https://doi.org/10.1186/1746-4269-2-7
- Oyebode, O., Kandala, N.-B., Chilton, P. J., & Lilford, R. J. (2016). Use of traditional medicine in middle-income countries: a WHO-SAGE study. *Health Policy and Planning*, 31(8), 984-991. https://doi.org/10.1093/ heapol/czw022
- Republic of Kenya. (2014). *Forest Policy, 2014*. Ministry of environment, water and natural resources. Retrieved from http://www.environment.go.ke/wp-content/uploads/2014/03/forest-policy-2014
- Riera, P., & Signorello, G. (2013). Good Practice Guidelines for the Non-Market Valuation of Forest Goods and Services. A report for Action E45 EUROpean FORest EXternalities (EUROFOREX) Project. University of Catania.

Schippmann, U., Leaman, D., & Cunningham, A. B. (2006). A comparison

of cultivation and wild collection of medicinal and aromatic plants under sustainability aspects. *Frontis*, *17*, 75-95.

- Sindiga, I. (1995). African ethnomedicine and other medical systems. In I. Sindiga, C. Nyaigotti-Chacha & M. P. Kanunah (Eds.), *Traditional Medicine in Africa* (pp. 16-29) Nairobi: East African Educational Publishers Ltd.
- Tardío, J., Pardo-de-Santayana, M. (2008). Cultural importance indices: a comparative analysis based on the useful wild plants of Southern Cantabria (Northern Spain). *Economic Botany, 62*, 24-39. https://doi. org/10.1007/s12231-007-9004-5
- Tran, B. X., Nguyen, N. K., Nguyen, L. P., Nguyen, C. T., Nong, V. M., & Nguyen, L. H. (2016). Preference and willingness to pay for traditional medicine services in rural ethnic minority community in Vietnam. BMC complementary and alternative medicine. *BMC Complementary and Alternative Medicine*, *16*, 48. https://doi.org/10.1186/s12906-016-1010-7
- Villena-Tejada, M., Vera-Ferchau, I., Cardona-Rivero, A., Zamalloa-Cornejo, R., Quispe-Florez, M., Frisancho-Triveño, Z., Abarca-Meléndez, R. C., Alvarez-Sucari, S. G., Mejia, C. R., & Yañez, J. A. (2021). Use of medicinal plants for COVID-19 prevention and respiratory symptom treatment during the pandemic in Cusco, Peru: A cross-sectional survey. *PLOS ONE, 6*(9), 0257165. https:// doi.org/10.1371/journal.pone.0257165
- Wagner, P., Köhler, J., Schmitz, A., & Böhme, W. (2008). The biogeographical assignment of a west Kenyan rain forest remnant: further evidence from analysis of its reptile fauna. *Journal of Biogeography*, 35(8), 1349-1361. https://doi.org/10.1111/j.1365-2699.2008.01883.x
- Whittington, D. (2002). Improving the performance of contingent valuation studies in developing countries. *Environmental and Resource Economics, 22*, 323-367.
- WHO. (2013). WHO Traditional Medicine Strategy: 2014-2023. Retrieved from https://www.who.int/publications/i/item/9789241506096
- World Bank. (2003). World development report 2003: Sustainable development in a dynamic world: trans-forming institutions, growth, and quality of life. New York, Washington DC: Oxford University Press.