



Biological approaches of termite management: A review

Preeti Mishra^a, Monica Verma^{*b}, Saket Jha^a, Arpita Tripathi^a, Anand Pandey^c, Anupam Dikshit^a, Satyawati Sharma^b

^aBiological Product Laboratory, Department of Botany, University of Allahabad, Prayagraj-211002, Uttar Pradesh, India, ^bCenter of Rural Development and Technology, Block 3, Indian Institute of Technology, Hauz Khas, New Delhi-110016, India, ^cDepartment of Plant Sciences, Avvaiyar Government College for Women, University of Puducherry, Karaikal, Puducherry-609602, India

ABSTRACT

For increased crop production, the role of chemical termititoxicant cannot be neglected as they have provided the efficient way to achieve green revolution. But the present scenario has forced mankind to search for alternative options. While keeping in mind the concept of sustainable agriculture, pest management including termites and other phyto-diseases etc. needs to be focused. For the achievement of the above stated goal, eco-friendly and cost-effective strategies need to be emphasized. Biopesticidal agents that mainly comprise of herbal and microbial formulations are known to exhibit anti termite activity and have a pivotal role in the production of organic food products. In order to reduce the chemical consumption, the vast area of biological alternatives needs to be explored as they provide us with many beneficial aspects like sustainability, suitable application, biodegradable nature, target specificity etc. Further, the bioactive components of such biological agents can later be used as commercially viable termititoxicant in the form of formulations. These herbal and microbial termititoxicants are effective and have immense scope to be used in future for sustainable development.

Received: April 01, 2021 Revised: May 19, 2021 Accepted: May 21, 2021 Published: June 06, 2021

*Corresponding Author:

Monica Verma,

Email: monicaverma242@gmail. KEYWORDS: Termites, Termiticides, Termititoxicant, Botanical termiticides, Microbial termiticides, Sustainable com development.

INTRODUCTION

Termites are a major threat to wooden infrastructure and agricultural crops in tropical areas. Termites are generally classified on the basis of their habits and habitats into wood inhabitant and ground inhabitant. Wood occupants consist of species that share humid forest and dry wood. The groundoccupants are graded into mound-builders, subterranean and carton-nest builders (Pearce, 1997). Termites have a broad range of feeding habits that includes faeces, deceased or rotten plant material and soil with organic constituents (Freymann et al., 2008). The termites undergo burrowing activities like modification of edaphic composition and structure (Lee and Wood, 1971), recovery of drainage and soil aeration (Donovan et al., 2001) thereby altering the soil profile. The cryptocercidae roaches of late Jurassic of Mesozoic Era could be credited for the origin of termites (Engel et al., 2009). Termites possess highly ordered colonies characterized by overlapping generations belonging to similar descendants with Periplaneta *americana* Linnaeus (Inward *et al.*, 2007). The Isoptera order is classified into seven families Mastotermitidae, Kalotermitidae, Hodotermitidae, Termopsidae, Rhinotermitidae, Serritermitidae, Termitidae. Family termitidae accounted

as higher termites, whereas lower termites are known in case of families Termopsidae, Kalotermitidae, Mastotermitidae, Hodotermitidae, Rhinotermitidae and Serritermitidae. Termitidae family members are eurytopic, have a broad range of social specifications and wide-ranging distribution with the utmost multiplicity recorded in tropical forests (Kambhampati and Eggleton, 2000). Four families are distributed among the most destructive organisms, viz., Rhinotermitidae, Kalotermitidae, Hodotermitidae and Termitidae (UNEP Report, 2000).

Out of 300 termite species reported from India; about 35 caused damage to crops and buildings. In India, the major mound-building species are Odontotermes obesus (Rambur), Odontotermes redemanni (Wasmann) and Odontotermes wallonensis (Wasmann), and the subterranean species are Heterotermes indicola (Wasmann), Coptotermes ceylonicus Holmgren, Coptotermes heimi (Wasmann), Odontotermes horni (Wasmann), Trinervitermes biformis (Wasmann), Microtermes obesi Holmgren and Microcerotermes beesoni Snyder (Rajagopal, 2002). They cause much economic losses throughout the world (Fig. 1). The agricultural sector pays heavily for the losses accredited to termites which encompass

Copyright: © The authors. This article is open access and licensed under the terms of the Creative Commons Attribution License (http://creativecommons. org/licenses/by/4.o/) which permits unrestricted, use, distribution and reproduction in any medium, or format for any purpose, even commercially provided the work is properly cited. Attribution — You must give appropriate credit, provide a link to the license, and indicate if changes were made.

Mishra, et al.

approximately several millions of rupees. In India, different regions have evidenced the severe losses caused by termites like southern part crops such as maize, groundnuts, sunflower and sugarcane and northern India includes wheat and sugarcane, north eastern side has tea whereas western India comprises cotton.

While chemical pesticides are of major importance to manage termites but their harmful side effects and their consistent application gave rise to degradation of the environment. This led to the environmental concerns, which exhorted researchers to be on the lookout for plant derived compounds to serve either as an alternative or zero toxicity or permissible toxicity level for human health. Plants are rich sources of bioactive compounds and around 2000 plants of 60 families having insecticidal property can therefore be used as a potent remedy for insect-control (Dev and Koul, 1997). Instead of chemical pesticides, plants could provide a better substitute because of their constituents having different bioactivities such as repellents, insecticides, arrestants, antifeedants, (IGRs) insect growth regulators etc. (Kannaiyan, 1999).

CONSEQUENCES OF CHEMICAL PESTICIDES

Extensive use of chemical pesticides, their accumulation in the atmosphere and reckless disposal of chemical waste causes ecological instability and a significant threat to our well-being. The awareness of the adverse effects has driven researchers to look for greener alternatives in the world. Numerous termititoxicants containing active ingredients (bifenthrin, chlorfenapyr, cypermethrin, fipronil, imidacloprid, and perméthrin) are licensed under various brand names around the world. In tropical areas, aldrin, dieldrin, chlordane, heptachlor, and HCH are common. In India, the termites are managed using chlorpyriphos, lindane, imidacloprid, chlorfenapyr.

To control infestation of drywood termites, chemical fumigation is employed. The active ingredients in various fumigants are carbon dioxide, methyl bromide phosphine and sulfuryl fluoride.

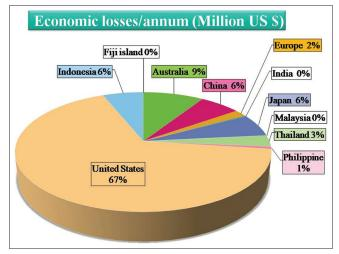


Figure 1: Worldwide annual economic losses due to termites (Ahmad, 2019)

Methyl bromide is a popularly used fumigant that enters quickly and deeply into materials under normal atmospheric pressure and is toxic on the insect nervous system. Methyl bromide is a chemical which depletes ozone. It breaks down to form bromine which takes part in a series of chemical reactions that depletes ozone. Ozone depletion remains a major global ecological problem. According to Montreal Protocol on Substances Depleting the Ozone Layer and the Clean Air Act (CAA), the amount of methyl bromide manufactured and imported into the United States has been decreased incrementally until it has been phased out. In September 1997, 160 countries amended and ratified the Montreal Protocol.

Although chemical pesticides were used as restorative measure to overcome the losses caused by insects and pest, their rampant use resulted in lethal consequences globally causing human health hazard; reduction in soil fertility and damage; low productivity of land converting into the barren land, air, soil and water pollution; biodiversity loss besides affecting non-target organisms and even entered and persisted in the food chain due to their non-degradable nature (Fig.2). In India, the first pesticide poisoning case was reported in Kerala (1958) where wheat flour contamination by Parathion had killed around 100 people after consumption (Karunakaran, 1958).

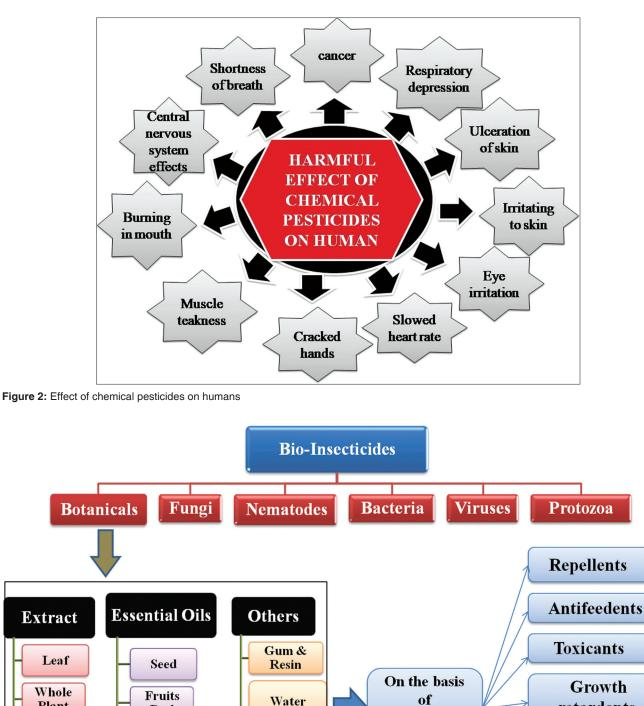
Since then regular reports are being registered for chemical toxicity till now. Inappropriate doses and usage without the knowledge of constituents of these chemical pesticides led to resistance in the insects and pests. Variety of pesticides, applied to crops and plants, ultimately enter into humans and animals through food and drinking water, which bring up various modern diseases like cancer, parkinson, paralysis, abnormal infants, increasing pregnancy risks etc. At the global level, approximately one million/year deaths and chronic disorders are attributable to pesticide poisoning (Environews Forum, 1999).

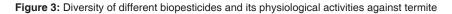
DIVERSITY OF BIOPESTICIDES AND ITS ACTIVITY AGAINST TERMITES

For the protection of crops, a new area of interest emerged in the field of biopesticides as we become alert about the human health disorders and other related side effects on the ecosystem that are resulted from the persistent use of chemicals pesticides (Nas, 2004). Biopesticides comprising of bacteria, viruses, fungi, nematodes, animals and plants are more advantageous than chemical pesticides because of their target specificity and least detrimental effects. Chemical based fertilizer besides killing the termites also adversely kills the other non-harmful insects, several birds and mammals. Biopesticides are biodegradable in nature (Devlin and Zettel, 1999) and have a supplemental role with chemical pesticides which makes them an efficient alternative to be used in the field of insect pest management and organic agriculture (Fig.3).

Current Status of Biopesticides

Over the globe, application of biopesticides has increased drastically because of the rise in demand for good quality food





Exudations

of organic nature. Consumption of biopesticides increased drastically in India during the past decade. In India, the

Peel

Wood &

Bark

Root

Leaf

production of biopesticides accounts for 3% whereas globally it is around 4.5% of the total chemical pesticides production.

Physiological

activities

Plant

Fruits &

Seed

Flower

Root

retardents

Chemosterilants

Attractants

Biopesticides including *Bacillus thuringiensis* (*Bt*) and *Azadirachta indica* (Neem) are the most frequently used ones.

India possesses wealthy biodiversity having a number of plants exhibiting biopesticidal potential but there is a gap in biopesticides research and formulation. Thus, to overcome this situation consistent efforts are needed in this area of research which would ultimately result in commercial biopesticides production.

Botanicals Pesticides

Various plants and its parts showed termititoxicant properties including termiticidal, antifeedant and insect growth regulation. Many plants and their parts viz., essential oil, seed, bark, leaf, fruit, root, wood and resin reported to possess anti-termite properties (Verma et al., 2009). Many essential oils for instance Vetiver oil having long term activity has been assessed for its repellant and toxic effect against termites (Zhu et al., 2001a and 2001b). The toxic effect shown showed by Vetiver oil from root on formosan subterranean termites was mainly due to a sesquiterpenoid component- nootkatone, accountable for the strong repellent and anti feeding activity (Maistrello et al., 2001; Zhu et al., 2001b). When compared to Chrysopogon zizanioides oil, Nootkatone was found to be more lasting and it produces undesirable effects for one year on termites (Maistrello et al., 2003). Anti termitic effect of active constitutent- Nootkatone as compared to the essential oil from roots of Chrysopogon zizanioides was found to be more lasting i.e. persisted for one vear (Maistrello et al., 2003).

Table 1: Termititoxic effect of some botanicals	Table 1:	L: Termititoxi	c effect of	some	botanicals.
---	----------	----------------	-------------	------	-------------

For controlling formosan subterranean termites, a new biopesticides combination comprising of *C. zizanioides* oil and nootkatone can be used as a potting material with soil, wood, and mulch (Mao and Henderson, 2007). In case of formosan subterranean termites, an application of vetiver grass root mulch treatment has resulted in reduced tunneling activity and enhanced death rate. The potent insecticidal agents including sesquiterpenoids can be supplemented by the modified vetiver oil (Chauhan and Raina, 2006).

Application of Botanical Extracts as Termititoxicants

Bioactive components from different plant parts can be extracted to use them in the management of termites (Table 1). The extracts can target the Formosan subterranean termites hindgut and by destroying the microbes (Doolittle *et al.*, 2007), thereby play the role of antifeedants and deterrents (Ohmura *et al.*, 2000; Boue and Raina, 2003). The anti termite activities have been reported in extracts of hexane, methanolic and various solvents of different plants like Juniperus species and of tarbush *Flourensia cernua* (Adams *et al.*, 1988)

Bithiophene and terthiophene among the eight isolated thiophenes exhibited complete mortality in termites. The natural defense system in certain plants provided them coverage against termites due to the presence of bioactive components present in them (Onuorah, 2000; Verma *et al.*, 2009). Isolation from *Catalpa bignonioides* has resulted in four compounds namely, epicatalponol, catalone, catapalactone and decatalponol out of which the epicatalponol and, catapalactone exhibited potent termititoxic activity against the test termite

S. No. Plant name		Plant partActive compound		Termite (s)	Effect	Reference (s)
1.	Murraya koenigii (L.)	Leaf	Flavonoid	C. gestroi	Toxic	Muda <i>et al.,</i> 2018
2.	<i>Phyllanthus niruri</i> (L.)	Leaf	Tannins	G. sulphureus and C. gestroi.	Toxic	Bakaruddin <i>et al.,</i> 2018.
3.	Withania somnifera (L.), Croton tiglium (L.)	Seed	Triterpenoid, 2, 2 beta acetoxylantic acid	0. obesus	Toxic	Ahmed <i>et al.,</i> 2007.
4. Andrographis paniculata (Burm.f.) Leaf		Flavonoids	G. sulphureus and C. gestroi	Antifeeding	Bakaruddin <i>et al.,</i> 2018.	
5.	Leucaena leucocephala (Lam.)	Leaf	Squalene, phytol	C. gestroi	Toxic	Bakaruddin <i>et al.,</i> 2018.
6	Rollinia mucosa (Jacq.)	Seed	Terpinoid	C. gestroi wasmann	Repellent andAcda MN, (2014). antifeeding	
7.	Capparis deciduas (Forssk.)	Stem	Thiophenes, alkaloid	O. obesus	Toxic	Upadhyay <i>et al.,</i> 2010.
8.	Lantana camara var. aculeate (L.) Leaf	Triterpenoid,22 acetoxylantic acid	0.obesus	Toxic	Verma <i>et al.,</i> 2006.
9.	Ocimum bacilicum (L.)	whole	Alkaloid, matrine and	Heterotermes indicola	Antifeedant	Rasib <i>et al.,</i> 2017
		plant	oxymatrine	(Wasmann)	and repellent	
10.	Jatropha curcas (L.)	Seed	Cardanol, methyl anacardate.	Microcerotermes beesoni	Toxic	Singh <i>et al.,</i> 2008
11.	Achyranthes aspera (L.)	leaf	Flavonoids	O. obesus	Toxic	Patel <i>et al.,</i> 2017.
12.	<i>Sextonia rubra</i> (Mez.)	Wood	Rubrynolide	R. flavicepes	Toxic	Tascioglu <i>et al.,</i> 2012
13.	Syzygium cumini (L.)	Leaf	Saponins	O. obesus	Toxic	Patel <i>et al.,</i> 2017.
L4.	Solanum surattense (Burm. F.)	Latex	Quinones	O. obesus	Mortality	Sahay <i>et al.,</i> 2014
15.	Argemone mexicana L.,	Leaf	Chlordane	O. obesus	Mortality	Nagare and Pardeshi, 2019.
16.	Aristolochia bracteata (Retz.)	Leaf	Quinines	Odontotermes obesus RamburMortality Sahay et al., 2014		Sahay <i>et al.,</i> 2014
17.	Calotropis procera (Aiton.)	Leaf	Alkaloids, saponins	O. obesus	Toxic	Sahay <i>et al.,</i> 2014
18.	Callistimon viminalis (Gaertn.)	Leaf	2-methyloctane, undecane Terpenoid, flavonoid.	e.O. obesus	Antifeedant	Zubair <i>et al.,</i> 2013.
19.	Allium sativum (L.)	Leaf	Tannin, saponin	M. bellicosus	Toxic	Osipitan <i>et al.,</i> 2013
20.	Citrus (Peel)	Peel xtract	d-limonene	C. formosanus	Mortality	Raina <i>et al.,</i> 2007
21.	Pongamia pinnata (L.)	Seed	Karanjin, phorbol esters	O. obesus	Toxic	Verma <i>et al.,</i> 2011

Reticulitermes flavipes (Fang and Casida, 1999). In order to provide protection from insect's attack resins procured from plants have played a significant role (Birkett *et al.*, 2008).

Application of Essential Oils as Termititoxicants

The essential oils from different plant parts are known to show termiticidal properties. Essential oil of Tagetes erecta leaf has termiticidal activity due to presence of (Z)- ocimene (42.2%). Aerial parts of Lepidium meyenii Walp. contains essential oil which acts as a feeding deterrent to termites. Similarly, essential oil obtained from aerial part of Nepeta cataria L. function as an obstacle against termites (Peterson and Ems-Wilson, 2003). Essential oils from coniferous species, Calocedrus macrolepis and Cryptomeria japonica (heartwood and sapwood) and *Chamaecyparis* obtusa (leaf) showed significant anti-termitic action against C. formosanus (shiraki), complete mortality was attained after five days of test at 10mg/g dose. Calocedrus macrolepis var. formosana heartwood essential oil exhibited highest termiticidal property with LC-50 value of 2.6 mg/g (Cheng et al., 2007). The oil of Melaleuca cajuputi when compared with that of M. gelam, the latter turned out to be more active (Sakasegawa et al., 2003).

Application of Resin as Termititoxicants

Several trees like Dipterocarp *spp*. known for its immune response from pests. It was reported that *Shorea robusta* showed high resistivity against termites. It was found that the items that are manufactured by the use of Sal wood showed resistance against termites. Resistivity properties of Dipterocarp woods cause momentous increase in death rates of termites (Mishra *et al.*, 2020).

Classification of Termititoxicants:

Based on physiological activity of insect, Jacobson (1982) has conventionally classified the components of the plants into 6 groups, i.e.(i) Repellents, (ii) Feeding deterrents/antifeedants, (iii) Toxicants, (iv) Growth retardants, (v) Chemosterilants and (vi) Attractants/Stimulators.

- (i) Repellents: Since decades plant-based repellents have been used, as it provides safeguard with negligible effect on the environment. Due to their non-toxicity to environment, they push the bug-pest away from the products being handled by activating olfactory as well as other receptors in plants. Plants repellents are effective in pest management and can reduce the usage of conventional pesticides; ensure the health of humans, animals and the environment. Different parts of plants (extracts, powders and essential oil) are described as repellent for termites. For example, *P. niruri* methanolic extract has been found to be an excellent termititoxic activity because of its high repellent activity against G. sulphureus and C. gestroi exposure for 72 hours. (Bakaruddin et al., 2018).
- (ii) Feeding deterrents/antifeedants: Chemicals that inhibit feeding or disturb insect feeding by making the materials unattractive or unpleasant are defined as antifeedants, and

sometimes referred to as "food deterrents". Many naturally occurring antifeedants include steroidal alkaloid glycosides, aromatic steroids, hydroxylated steroid meliantriol, hemiacetal triterpene and others. *Ocimum canum* possessed significant feeding deterrence or antifeedant against *Macrotermes* sp. (Owusu *et al.*, 2008).

- (iii) Toxicants: In the last few years, research on new plantderived toxicants has augmented. Worldwide reports on plant derivatives showed that many plant products exhibited toxicity against termites. For example, essential oils of *Mentha arvensis*, *Cymbopogon citratus* and *Carum capticum* were found to be exhibit an excellent termiticidal activity because of its strong toxic action against O. obesus. Leaf extract of *Lantana camara var. aculeate* showed toxic activity against O. obesus (Verma et al., 2005).
- (iv) Growth retardant: Some plant extracts have deleterious effects on insect growth and development and significantly reduced pupal and adult larval weight, extended larval and pupal cycles and decreased pupal recovery and adult outbreaks. Experimentally it was found that changes actually happened in the body of the termites after treating with different formulations of extracts and the most affected part of termite's body was abdomen which shrunk in treated ones in comparison to control (Rajashekar et al., 2012).
- (v) Chemosterilants (Reproduction inhibitors): Plant parts are used to reduce insect ovipositor, egg hatchability, postembryonic development and progeny production according to various research reports. Rajashekar *et al.*, 2012 reported mortality of insect eggs by using plant extract caused.
- (vi) Attractant/Stimulators: Botanical termititoxicants have long been regarded as potent supplements for chemical termiticides in pest management due to their ecofriendly and minimal toxicity to humans. The products obtained from plants are non-phytotoxic, systemic and biodegradable and thus are important in the management of pests (Mishra and Dubey, 1994).

CHEMICAL STRUCTURE AND TERMITITOXIC ACTIVITY OF ACTIVE COMPOUNDS OF PLANTS

A relation might exist among the chemical structure of botanical and its termititoxic activities (Scheffrahn and Su, 1987). Non halogenated acids cause a minor effect on mortality of C. formosanus. A comparison was done with wood consumption by termites with 2-brominated acid, it was found to be more lethal as termites feed less. Haloacid methyl esters had an inconstant effect on anti termite activity which might be related to the distance end to end of the carbon chain. Treatments of ester and 2-Iodo Octadecanoic acid were highly lethal and low consumption was observed than 2-bromo compounds, therefore high activity was seen as compared to their 2-chloro analogs. Methyl, ethyl, and isopropyl-2-halooctadecanoates were similar or more toxic than their specific halo acids. Slowacting insect-toxicants used in termite baits are noviflumuron $(C_{14}H_9ClF_9N_2O_3)$, bistrifluron $(C_{16}H_7ClF_8N_2O_2)$, hexaflumuron $(C_{16}H_{8}Cl_{2}F_{6}N_{2}O_{3})$, and diflubenzuron (Crompton-Dimilin $C_{17}H_{7}Cl_{7}F_{7}N_{7}O_{7}$). Noviflumuron is stronger and has quicker activity. Karr *et al.*, (2004) and King *et al.*, (2005) found that Noviflumuron is responsible for the higher mortality in *R. speratus* compared with diflubenzuron and haxaflumuron. Kubota *et al.*, (2006) reported that Bistrifluron demonstrates a speedier action rate against *C. formosanus* than hexaflumuron. Su and Scheffrahn, (1993) observed that hexaflumuron is a bait toxicant against both *Reticulitermes flavipes* and *Coptotermes formosanus*. The anti-termite activity of these toxicants is increasing because their chemical structure also increases the number of fluorine molecules. (Ohara *et al.*, 1991) reported that saponins isolated from *Pometia pinnata*, with a single sugar chain had more termititoxic efficacy as compared to two sugar chains.

Termititoxic activity also depends on the length of the sugar chains, long chain have weaker activity. Methyl oleanolate-3-yl β -D-glucoside and methyl oleanolate-3-yl β -D cellobioside demonstrated maximum antifeedant activity against *Reticulitermes speratus* and decreased activity as a result of the expansion of the sugar chain unit (Ohmura *et al.*, 1997). The hydrophilic nature of molecules enhance with increasing quantities of sugar residues, it is predicted that sufficient polar behaviour is required to expose triterpenoid saponin's termititoxic activities. These studies indicate that the factors that influence the termititoxic activity are the number of sugar chains, halogenation and length of carbon-chain present in the active component (Ohmura *et al.*, 1997).

APPLICATION OF MICROBIAL BIOPESTICIDES

Microbial biopesticides originated from bacteria, fungi, algae, viruses or protozoans that exist naturally or are genetically transformed. They kill pests either by creating a toxin that is specific to the insect and by generating disease (Clemson, 2007). Microbial biopesticides are transmitted to the cropsas live, dead and in spore form. The most widely used microbial pesticides are Bacillus thuringiensis (Bt) strains, which constitute approximately 90 per cent of the demand for biopesticides (Chattopadhyay et al., 2004). Baculo-viruses are the pathogens which attack insects and other arthropods in general. Unlike other members of this group, they are not considered living organisms but rather reproduce microscopic elements in a parasitic manner (US e-CFR, 2008). Baculoviruses are extremely small and are mainly composed of double-stranded DNA that is essential for the virus to develop and replicate itself. As this genetic material is quickly damaged by interaction with the sunlight or by conditions in the gut of the host, a protein coat called a polyhedron covers an infectious baculovirus particle (D'Amico, 2007). Fungal biopesticides are used to control insects, plant diseases with other fungi or bacteria, nematodes and weeds. They are also parasitic or develop bioactive metabolites such as enzymes that penetrate the walls of plant cells. Several researchers from all over the globe are focusing on pest and disease control agents for biocontrol (Tapwal et al., 2005). Aspergillus flavus (fungus), the strain AF36 of which is used as a cotton fungicide. Some A. flavus strains contain a highly toxic compound known as aflatoxin in cotton seeds, which is carcinogenic to the liver. AF36 strain of A. flavus does not contain aflatoxin. Thus, applying the AF36 strain to cotton fields reduces the amount of aflatoxin producing fungus that would then be developed to protect workers and the public (US EPA Fact Sheets, 2008).

Termite-associated Microbial Chemical Interaction

Subterranean termite nest contain carton material which is a specific niche and the fecal material acts as nutrition for the growth of actinobacteria and multiple shapes of microbes which offer chemical defenses against additional microbes. The colony of termites benefits greatly with the broad range of actinobacterial strains found in the carton to avoid pathogenic soil fungi infections. Metarhizium anisopliae (Basionym) fungal infection on termites was significantly decreased by the use of biologically active actinobacteria (Chouvenc et al., 2013b). Microbes present in the carton material are in continuous competition for inadequate nutrients with each other, and this ongoing competition triggers a chemical reaction among the microbes. The chemical interactions released some molecules which function in chemical defense and nutrient gain signaling. The actinobacteria associated with termites have great selection pressure for the production of efficient and novel groups of biologically active small molecules (Carr et al., 2012; Kang et al., 2016). Research is focused on microbes associated with insects having symbiotic bacteria which release toxic metabolites which are inhibitory against pathogenic fungi.

Application of Fungi as Termititoxicants:

Fungi are utilized for the management of insects globally (Glare and Milner, 1991). Milner (2000) has reported approximately 700 species of fungal insect pathogens. A fungus penetrates inside the host cuticle to infect, as contamination does not occur by ingestion of the spores or conidia (Milner *et al.*, 1998). Pathogenic fungi obtained from termite galleries made of wood and mud which attacked *B. bassiana*, *M. anisopliae* and *Paecilomyces fumosoroseus* (Wright, 2005). *Metarhizium anisopliae* is mostly used against termites for field testing.

Lack of Application of Fungi in Termite Control

Termites have high sensitivity for light, humid environment and temperature. They have a lack of vision but their olfactory sense is highly developed. Termites easily detect conidia from virulent *M. anisopliae* strains and trigger alarm and aggregate around individuals with spore-dust (Staples and Milner, 2000; Myles, 2002). Rosengaus et al. (1998) and Rosengaus and Traniello (2001) researched the behavioral defense mechanism and investigated that allogrooming between termites makes the treatment of fungal spore/conidia ineffective. They also detected that social grooming would remove all the fungal spores/conidia from the treated termites in large colonies. Milner (2003) observed less repellency in termites with less virulent *M. anisopliae* strains.

Rath and Tidbury (1996) found that when M. anisopliae was formulated with attapulgite mud and surfactants, conidia became repellent and it could not be noticed by the termite.

Milner (2003) tested five fungal pathogens (*Beauveria bassiana*, *Metarhizium flavoviride*, *M.anisopliae*, *Paecilomyces lilacinus* and *P. fumosoroseus*) against *Odontotermes obesus*, results showed that the termites were prone to infection with all fungi (Khan *et al.*, 1993; Chouvenc *et al.*, 2009). It was found that excessive exposure to fungal infections of *Aspergillus* sp. (Pandey *et al.*, 2013) and *Isaria fumosorosea* (Wright and Lax, 2013), worker termites were more susceptible rather than others. These two fungi have been found to cause maximum worker mortality in termite colonies.

Coghlan (2004) developed a strategy for carrying mycelium in termite nests in a pre-sporophytic phase. The termites must bring and inject the fungus into their gardens, where it sporulates and induces mycosis. This approach will only work and become successful, if the termites move the mycelia into their fungal garden and deposit it, rather eating it. Bait bioformulations for the management of termites containing Metarhizium conidia were made by (Milner, 2003). In bait, termitesconsume the spores and pass them out in their faeces. The spores covered with faecal matter were viable, but due to antifungal properties of termite feces they could not germinate (Rosengaus et al., 1998). Infection is caused only when fungal spores migrate out of the matrix and get stuck to the body of the termite. The infected termites move through the colony and without any restrictions thereby cause inoculation in small quantities. They would be gathered by healthy workers and covered with fecal matter, hence dropping the probability of disease spreading.

Rosengaus *et al.*, (1999) investigated resistance development in several phyto-pathogens of *Zootermopsis angusticollis*. Commercial preparation of *M. anisopliae*, Bio-BlastTM managed *Reticulitermes flavipes* quite effectively (92%) (Quarles, 1999). Maniania et al. (2002) is a study in Kenya where maize crop was controlled by termite by applying *M. anisopliae* at the sprout stage.

Application of Nematode as Termititoxicants:

The nematodes (phylum Nematoda) are abundant roundworms found in almost every ecosystem across the globe. They are an effective tool in controlling insect populations in ecofriendly way. They are parasitic to insects belong to orders Hemiptera, Diptera, Hymenoptera, Lepidoptera, Orthoptera, Coleoptera, Thysanoptera, Siphonaptera, and Isoptera (Nickle and Welch, 1984). Nematodes families, Mermithidae, Allantonematidae, Steinernematidae, and Heterorhabditidae are very promising in insect management programmes (Popiel and Hominick, 1992).

The termitic-pathogenic nematodes have many features suitable for biocontrol and commercial application as biotermititoxicants as they have: (i) wide range of host soil-species; (ii) effortlessness of manufacture, storage and appliance; (iii) verysafe for vertebrates, plants and non-target organisms;(iv) consent to genetic assortment (Kaya and Gaugler, 1993).

Some studies revealed that the nematodes have the capability to resist against termites. (Merrill and Ford, 1916) revealed that, in field samples, 77 percent of colonies and up to 100 percent of individuals were parasitized by *Mikoletzkya aerivora* of *Reticulitermes lucifugus* (Rossi) (Rhinotermitidae). Laboratory exposure of termites with nematodes resulted in successful contamination (47 percent at 4 days) and a death rate of 100 percent of infected termites in 12 days. Fujii,(1975) observed a death rate of 96 percent in *C. formosanus* in laboratory experiments within 7 days of treatment with *Steinernema carpocapsae* in the infective stage. (Georgis *et al.*, 1982) reported mortality approaching 95 per cent for both *Zootermopsis* sp. and *Reticulitermes* sp. Within 3 days of laboratory exposure to *Steinernema carpocapsae*, termites carried the infection back to their nests.

Danthanarayana and Vitarana, (1987) demonstrated in tea plants that termites were removed within 2–3 months by first application of nematodes (*Heterorhabditis* sp.; 4,000–8,000 ml of suspension). Evidence suggests that nematode populations in the area were self-perpetuating even in harsh environmental conditions. Epsky and Capinera,(1988) reported that the *Reticulitermes tibialis* subterranean termite was capable of escaping contact with *Steinernema feltiae* nematodes and exploiting coverage holes in nematode-inoculated bait attack areas.

Entomopathogenic nematodes like Steinernema riobrave, S. carpocapsae, S. feltiae, Cabanillassp., Poinar sp., Raulstonsp. and Heterorhabditis bacteriophora have potential to infect and kill Heterotermes aureus, Gnathamitermes perplexus and Reticulitermes flavipes in laboratory sand experiments (Yu et al., 2006). Mortality of workers of H. aureus and S. riobrave depends significantly on the concentration of nematodes and the time of incubation as infection rate is highest in sand.

Various factors influence the efficacy of nematodes in biocontrol programmes. These factors are physical and chemical properties of soil (e.g., moisture, temperature, pore size, oxygen and carbon dioxide levels, pH, salinity, and the presence of artificial chemicals) and biotic factors such as competition or competitive interactions with other soil species, restricted motility, and termite behaviors (Gaugler, 1988). Further deep knowledge on genetic manipulation, combinations with other control agents, ecology and biology of nematodes is required for their insecticidal potency.

Application of Bacteria as Termititoxicants:

Few bacteria were tested against termite and exhibited potent anti termite activity (Toumanoff, 1959;Smythe and Coppel, 1965). However, these bacteria have not earned serious consideration for field applications related to termite control. Khan *et al.*,(1977) isolated a strain of *Bacillus thuringiensis* from the termite *Bifiditermes beesoni*. The colony's dry, humid climate speeds the effectiveness of bacterial pathogens (Grace, 1994). Fifteen species of bacteria were used for regulation of *Coptotermes formosanus*, with *Serratia marcescens* that caused host mortality at 100% (Osbrink *et al.*, 2001). (Devi and Kothamasi, 2009) reported that the bacteria have been shown to cause termite mortality by inhibiting their respiration. *P. fluorescens* blocked the respiratory system of termite by

Mishra, et al.

secreting hydrogen cyanide when tested against termites. (Singha *et al.*, 2010) *in vivo* conditions found that the bacterial strains such as *B. thuringiensis* are pathogenic in nature. When tested against *M. beesoni* causes higher lethality at minimal doses.

Application of Viruses as Termititoxicants:

Viruses are also considered as a microbial insect controller (Payne, 1982). More than 400 species of insects of Lepidoptera and Hymenoptera are hosts of baculoviruses. Very less work was done till now on virus activity against termites. Gibbs *et al.*,(1970) isolated a virus that infects *Coptotermes lacteus*, similar to the honey bee paralysis virus *Apis mellifera* L. A nuclear polyhedrosis virus, obtained from *Spodoptera littoralis*, Boisduval caterpillars, has been infectious to laboratory colony of *Kalotermes flavicollis*, they died after two days of infection (Al-Fazairy and Hassan, 1988). The principal factor influencing the efficacy of viral pathogens is the nature of the pest to be controlled. Smith (1967) revealed that many insects are antagonistic to termites that feed freely on the host plants.

It is difficult to infect the insects dwelling in soil which is an obscured environment. The effectiveness, specificity and secondary inoculum production make baculoviruses, desirable supplementary to broad-spectrum insecticides. They do not cause harmful effects on beneficial insects and other biological control agents; this makes them an important component of integrated pest management (IPM) (Cunningham, 1995). However, there are many disadvantages in the utilization of viruses to combat pest populations. The presence of virus particles in the soil is decreased by environmental factors such as rainfall and solar radiation. Also, they slowly eradicate their hosts. Further, the requirement of living hosts or tissue culture makes mass production of viruses are difficult. Finally, viruses find it challenging to combat other pest control agents such as chemical insecticides and microbes (Klein, 1988; Fuxa, 1990).

Application of Protozoa as Termititoxicants

Brooks (1988) found that the insect protozoan diseases are universal and have an important control role among insect populations. One of the most commonly detected species in *Microsporidia* is that their primary benefits are tenacity and regeneration in host species. (Henry, 1990) observed that the four protozoa groups that include insect-parasitic organisms, the phylum Microspora contain species that are most effective for insect control.

Desportes, (1963) identified a parasitic vermiform sporozoan protozoon in moist wood termite hemocoel *Zootermopsis*. No assessments have been published on the microbes' potential for termite control. Also, they easily alter in ambient conditions (Klein, 1988; Henry, 1990).

CONCLUSIONS

The extensive use of chemical based pesticides adversely affected the crops, as well as its microbial environment around

the plant. There is a need to search potent pesticides against termites. Herbal and microbial components are effective alternatives as they kill the termites without any side effects on crops and other insects. The plant-based products like secondary metabolites and their by-products viz., oils and extracts reported to be more effective. The essential oil based termititoxicants showed promising results and could be used widely either in place of or as a supplement to commercially available synthetic termititoxicants. The microbes were used as antagonists against termites. Some fungi, bacteria and even viruses attack termites and destroy their colonial growth. These are now used in research trials and can be used widely as termititoxicants. The present study enlightened all the aspects of herbal and microbial components or organisms which can be effective termititoxicants in the coming era. Many industrial approaches are needed and many more are going on to make these plants and microbes based termititoxicants for termite management.

ACKNOWLEDGEMENTS

Thanks to Head, Department of Botany, and University of Allahabad for providing lab facilities and UGC for financial assistance.

REFERENCES

- Acda, M. N. (2014). Repellent effects of Annona crude seed extract on the Asian subterranean termite Coptotermes gestroi Wasmann (Isoptera: Rhinotermitidae). Sociobiology, 61(3), 332-337. https:// dx.doi.org/10.13102/sociobiology.v61i3.332-337
- Adams, R. P., McDaniel, C. A., & Carter, F. L. (1988).Termiticidal activities in the heartwood, bark/sapwood and leaves of *Juniperus* species from the United States. *Biochemical Systematics and Ecology*, 16(5), 453-456. https://doi.org/10.1016/0305-1978(88)90043-9
- Ahmad, F., Fouad, H., Liang, S. Y., Hu, Y., & Mo, J. C. (2019). Termites and Chinese agricultural system: applications and advances in integrated termite management and chemical control. *Insect science*, 1-19. https://doi.org/10.1111/1744-7917.12726
- Ahmed, S., Riaz, M., Malik, A., & Shahid, M. (2007). Effect of seed extracts of Withania somnifera, Croton tiglium and Hygrophila auriculata on behavior and physiology of Odontotermes obesus (Isoptera, Termitidae). Biologia, 62(6), 770-773. https://doi.org/10.2478/s11756-007-0134-0
- Aktar, M. W., Sengupta, D., & Chowdhury, A. (2009). Impact of pesticides use in agriculture: their benefits and hazards. *Interdisciplinary toxicology*, 2(1), 1. doi: 10.2478/v10102-009-0001-7
- Al Fazairy, A. A., & Hassan, F. A. (1988). Infection of Termites by Spodoptera liftoralis Nuclear Polyhedrosis Virus. International Journal of Tropical Insect Science, 9(1), 37-39. https://doi.org/10.1017/ S1742758400009991
- Bakaruddin, N. H., Dieng, H., Sulaiman, S. F. & Ab Majid, A. H. (2018). Evaluation of the toxicity and repellency of tropical plant extract against subterranean termites, *Globitermes sulphureus* and *Coptotermes gestroi. Information Processing in Agriculture*, 5(3), 298-307. https://doi.org/10.1016/j.inpa.2018.03.004
- Birkett, M. A., Al Abassi, S., Kröber, T., Chamberlain, K., Hooper, A. M., Guerin, P. M., & Wadhams, L. J. (2008). Antiectoparasitic activity of the gum resin, gum haggar, from the East African plant, *Commiphora holtziana*. *Phytochemistry*, 69 (8), 1710-1715. https://doi.org/10.1016/j. phytochem.2008.02.017
- Boué, S. M., & Raina, A. K. (2003). Effects of plant flavonoids on fecundity, survival, and feeding of the Formosan subterranean termite. *Journal of Chemical Ecology*, 29(11), 2575-2584. https://doi. org/10.1023/A:1026318203775
- Brooks, W. M. (1988). Entomogenous Protozoa. In Handbook of Natural Pesticides (Vol. V). Microbial Insecticides, Part A: Entomogenous

- Carr, G., Poulsen, M., Klassen, J. L., Hou, Y., Wyche, T. P., Bugni, T. S., and Clardy, J. (2012). Microtermolides A and B from termite-associated *Streptomyces* sp. and structural revision of vinylamycin. *Organic Letters*, 14(11), 2822-2825. https://doi.org/10.1021/ol301043p
- Chattopadhyay, A., Bhatnagar, N. B., and Bhatnagar, R. (2004). Bacterial insecticidal toxins. *Critical reviews in microbiology*, *30*(1), 33-54. https://doi.org/10.1080/10408410490270712
- Chauhan, K. R., & Raina, A. K. (2006). Modified vetiver oil: economic biopesticide. (ISSN: 0097-6156) ACS symposium series no.927 pp. 210.
- Cheng, S. S., Chang, H. T., Wu, C. L., & Chang, S. T. (2007). Anti-termitic activities of essential oils from coniferous trees against *Coptotermes formosanus*. *Bioresource Technology*, *98*(2), 456-459. https://doi. org/10.1016/j.biortech.2006.01.006
- Chouvenc, T., Efstathion, C. A., Elliott, M. L., & Su, N. Y. (2013). Extended disease resistance emerging from the faecal nest of a subterranean termite. *Proceedings of the Royal Society* B: *Biological Sciences*, 280(1770), 20131885. https://doi.org/10.1098/rspb. 2013.1885
- Chouvenc, T., Su, N. Y., and Robert, A. (2009). Inhibition of *Metarhizium* anisopliae in the alimentary tract of the eastern subterranean termite *Reticulitermes flavipes. Journal of Invertebrate Pathology*, 101(2), 130-136. https://doi.org/10.1016/j.jip.2009.04.005
- Clemson, H. G. I. C. (2007). Organic pesticides and biopesticides, Clemson extension, home and garden information center. *Clemson University, Clemson*.
- Coghlan, A. (2004). Green pesticide is irresistible to ants. *New Scientist*, *184*(2476), 26-26.
- Cunningham, J. C. (1995). Baculoviruses as microbial insecticides. *Novel* approaches to integrated pest management, 261-292.Ed. R. Reuveni, CRC Press, Boca Raton, Florida, USA.
- D'Amico, V. (2007). Baculovirus in biological control: a guide to natural enemies in North America.
- Danthanarayana, W., & Vitarana, S. I. (1987). Control of the livewood tea termite *Glyptotermes dilatatus* using *Heterorhabditis* sp.(Nemat.). *Agriculture, Ecosystems and Environment, 19*(4), 333-342. https://doi.org/10.1016/0167-8809(87)90060-0
- Desportes, I. (1963). Protistologie-Cycle Evolutif Dune Nouvelle Gregarine Parasite De Termites-*Diplocystis Zootermopsidis* Sp. N.(Eugregarina, Diplocystidae). *Comptes Rendus Hebdomadaires Des Seances De L Academie Des Sciences, 257*(25), 4013.
- Dev, S., & Koul, O. (1997). Insecticides of natural origin Hardwood Academic Publishers Amsterdam Pp. 365.
- Devi, K. K., & Kothamasi, D. (2009). Pseudomonas fluorescens CHA0 can kill subterranean termite Odontotermes obesus by inhibiting cytochrome c oxidase of the termite respiratory chain. FEMS Microbiology Letters, 300(2), 195-200. https://doi.org/10.1111 /j.1574-6968.2009.01782
- Devlin, J. F., & Zettel, T. (1999). Ecoagriculture: Initiatives in eastern and southern Africa. Southern African Research Journal
- Donovan, S. E., Eggleton, P., Dubbin, W. E., Batchelder, M., & Dibog, L. (2001). The effect of a soil-feeding termite, *Cubitermes fungifaber* (Isoptera: Termitidae) on soil properties: termites may be an important source of soil micro habitat heterogeneity in tropical forests. *Pedobiologia*, 45(1), 1-11. https://doi.org/10.1078/0031-4056-00063
- Doolittle, M., Raina, A., Lax, A., & Boopathy, R. (2007). Effect of natural products on gut microbes in Formosan subterranean termite, *Coptotermes formosanus*. *International Biodeterioration and Biodegradation*, 59(1), 69-71. https://doi.org/10.1016/j. ibiod.2006.06.023
- Engel, M. S., Grimaldi, D. A., & Krishna, K. (2009). Termites (Isoptera): their phylogeny, classification, and rise to ecological dominance. *American Museum Novitates*, 2009(3650), 1-27. https://doi.org/10.1206/651.1
- Environews Forum, (1999). Killer environment, Pesticide and its Environmental and Health Hazard.107, A 62.
- Epsky, N. D., & Capinera, J. L. (1988). Efficacy of the entomogenous nematode Steinernema feltiae against a subterranean termite, *Reticulitermes tibialis* (Isoptera: Rhinotermitidae). Journal of Economic Entomology, 81(5), 1313-1317. https://doi.org/10.1093/ jee/81.5.1313
- Fang, N., & Casida, J. E. (1999). Cube resin insecticide: identification and biological activity of 29 rotenoid constituents. *Journal of Agricultural* and Food Chemistry, 47(5), 2130-2136. https://doi.org/10.1021/

jf981188x

- Freymann, B. P., Buitenwerf, R., Desouza, O., & Olff, H. (2008). The importance of termites (Isoptera) for the recycling of herbivore dung in tropical ecosystems: a review. *European Journal of Entomology*, 105(2),165. https://doi.org/10.14411/eje.2008.025
- Fujii, J. K. (1975). Effects of an entomogenous nematode, Neoaplectana carpocapsae Weiser, on the Formosan subterranean termite, Coptotermes formosanus Shiraki, with ecological and biological studies on C.formosanus (Doctoral dissertation). University of Hawaii.
- Fuxa, J. R. (1990). New directions for insect control with baculoviruses. New directions for insect control with Baculoviruses., 112, 97-113.
- Gaugler, R. (1988). Ecological considerations in the biological control of soilinhabiting insects with entomopathogenic nematodes. *Agriculture, Ecosystems and Environment*, 24(1-3), 351-360. https://doi. org/10.1016/0167-8809(88)90078-3
- Georgis, R., Poinar Jr, G. O., & Wilson, A. P. (1982). Susceptibility of damp-wood termites and soil and wood-dwelling termites to the entomogenous nematode *Neoaplectana carpocapsae* [biological control]. *IRCS.Medical Science, Microbiology, Parasitology and Infectious Diseases, 10*, 563
- Gibbs, A. J., Gay, F. J., & Wetherly, A. H. (1970). A possible paralysis virus of termites. *Virology*, 40(4), 1063-1065. https://doi.org/10.1016/0042-6822(70)90154-6
- Glare, T. R., & Milner, R. J., (1991). Ecology of entomo pathogenic fungi. In D. K. Arora, K. G. Mukerji, and P. JGE (Eds.), Handbook of applied mycology, Humans, animals, and insects Vol. 2, 547–612. http://hdl. handle.net/102.100.100/254585
- Grace, K. J. (1994). Protocol for testing effects of microbial pest control agents on non target subterranean termites (Isoptera: Rhinotermitidae). *Journal of Economic Entomology*, 87(2), 269-274. https://doi.org/10.1093/jee/87.2.269
- Henry, J. E. (1990). Control of insects by protozoa. UCLA Symposia on Molecular & Cellular Biology, 112, 161–176.
- Inward, D., Beccaloni, G., and Eggleton, P. (2007). Death of an order: a comprehensive molecular phylogenetic study confirms that termites are eusocial cockroaches. *Biology Letters*, 3(3), 331-335. https://doi. org/10.1098/rsbl.2007.0102
- Kambhampati, S., & Eggleton, P. (2000). Taxonomy & phylogeny of termites, In Abe, T., Bignell, D. E., Higashi, M. (Eds.), Termites: Evolution, sociality, symbiosis, ecology. 1–23. Dordrecht, Kluwer Academic Publisher.
- Kang, H. R., Lee, D., Benndorf, R., Jung, W. H., Beemelmanns, C., Kang, K. S., & Kim, K. H. (2016). Termisoflavones A–C, isoflavonoid glycosides from termite-associated *Streptomyces* sp. RB1. *Journal* of Natural Products, 79(12), 3072-3078. https://doi.org/10.1021/acs. inatprod.6b00738
- Kannaiyan, S., (1999). Botanicals in pest control. Inaugural Address in the Training Programme on Botanical in Pest Management, December 1-10. Tamilnadu Agriculture University, Coimbatore, India.
- Karr, L. L., Sheets, J. J., King, J. E., & Dripps, J. E. (2004). Laboratory performance and pharmacokinetics of the benzoylphenylureanoviflumuron in eastern subterranean termites (Isoptera: Rhinotermitidae). *Journal* of Economic Entomology, 97(2), 593-600. https://doi.org/10.1093/ jee/97.2.593
- Karunakaran, C. O. (1958). The Kerala food poisoning. *Journal of the Indian Medical Association*, 31(5), 204-207.
- Kaya, H. K., & Gaugler, R. (1993). Entomopathogenic nematodes. Annual Review of Entomology, 38(1), 181-206.
- Khan, H. K., Jayaraj, S., & Gopalan, M. (1993). Muscardine fungi for the biological control of agroforestry termite *Odontotermes obesus* (Rambur). *International Journal of Tropical Insect Science*, *14*(4), 529-535. https://doi.org/10.1017/S1742758400014223
- Khan, K. I., Fazal, Q., & Jafri, R. H. (1977). Pathogenicity of locally discovered Bacillus thuringiensis strain to the termites: *Heterotermes indicola* (Wassman) and *Microcerotermes championi* (Shyder). *Pakistan Journal of Scientific Research*, 29, 12–13
- King, J. E., DeMark, J. J. & Griffin, A. J., (2005). Comparative laboratory efficacy of noviflumuron and diflubenzuron on *Reticulitermes flavipes* (Isoptera: Rhinotermitidae). *Sociobiology*, 45(3), 779-785
- Klein, M. G. (1988). Pest management of soil-inhabiting insects with microorganisms. Agriculture, Ecosystems and Environment, 24(1-3), 337-349. https://doi.org/10.1016/0167-8809(88)90077-1
- Kubota, S., Shono, Y., Matsunaga, T., & Tsunoda, K. (2006). Laboratory evaluation of bistrifluron, a benzoylphenylurea compound,

as a bait toxicant against *Coptotermes formosanus* (Isoptera: Rhinotermitidae). *Journal of Economic Entomology*, *99*(4), 1363-1368. https://doi.org/10.1093/jee/99.4.1363

- Lee, K. E., & Wood, T. G. (1971). Termites and soils. London, UK, Academic Press. *Termites and soils. London, UK, Academic Press.*
- Maistrello, L., Henderson, G. and Laine, R. A., 2003. Comparative effects of vetiver oil, nootkatone and disodium octaborate tetrahydrate on *Coptotermes formosanus* and its symbiotic fauna. Pest Manag. *Sci.: formerly Pesticide Science*, *59*(1), 58-68. https://doi.org/10.1002/ ps.601
- Maistrello, L., Henderson, G., & Laine, R. A. (2001). Efficacy of vetiver oil and nootkatone as soil barriers against Formosan subterranean termite (Isoptera: Rhinotermitidae). *Journal of Economic Entomology*, 94(6), 1532-1537. https://doi.org/10.1603/0022-0493-94.6.1532
- Maniania, N. K., Ekesi, S. E., & Songa, J. M. (2002). Managing termites in maize with the entomopathogenic fungus *Metarhizium anisopliae*. *International Journal of Tropical Insect Science*, 22(1), 41-46. https://doi.org/10.1017/S1742758400015046
- Mao, L., & Henderson, G. (2007). Antifeedant activity and acute and residual toxicity of alkaloids from *Sophora flavescens* (Leguminosae) against Formosan subterranean termites (Isoptera: Rhinotermitidae). *Journal* of Economic Entomology, 100(3), 866-870. https://doi.org/10.1093/ jee/100.3.866
- Merrill, J. H., & Ford, A. L. (1916). Life-history and habits of two new nematodes. parasitic on insects (Preliminary Paper). *Journal of Agricultural Research*, 6, 115-127. https://doi.org/10.1093/jee/9.1.148
- Milner, R. J., Staples, J. A., & Lutton, G. G. (1998). The selection of an isolate of the hyphomycete fungus, *Metarhizium anisopliae*, for control of termites in Australia. *Biological Control*, 11(3), 240-247. https://doi. org/10.1006/bcon.1997.0574
- Milner, R. (2003). Application of biological control agents in mound building termites (Isoptera: Termitidae): experiences with *Metarhizium* in Australia. *Sociobiology*, 41(2), 419-428.
- Milner, R. J., (2000). Current status of *Metarhizium* as a mycoinsecticide in Australia.Biocontrol News and Information, 21(2), 47N-50N.
- Mishra, A. K., & Dubey, N. (1994). Evaluation of some essential oils for their toxicity against fungi causing deterioration of stored food commodities. *Applied and Environmental Microbiology*, 60(4), 1101-1105. https://doi.org/10.1128/AEM.60.4.1101-1105.1994
- Mishra, P., Tripathi, A., Dikshit, A., & Pandey, A., (2020). Insecticides Derived from natural Products: Diversity and Potential Applications. In J. Singh and A. N. Yadav (Eds.), *Natural Bio active products in Sustainable* agriculture. Singapore, Springer Nature.
- Muda, S. M., Kamarozaman, A. S., Mohamad, A., Ibrahim, M. A. N., Zani, A. M., and Muhammud, A. (2018). The Bio-Efficacy of Crude Leaf Extract (*Murraya Koenigii*) as Botanical Termiti toxicants against Subterranean Termite, *Coptotermes gestroi*, *International Journal of Engineering and Technology*, 7(4.42), 78-80.
- Myles, T. G. (2002). Alarm, aggregation, and defense by *Reticulitermes flavipes* in response to a naturally occurring isolate of *Metarhizium anisopliae, Sociobiology*, *40*(2), 243-256.
- Nagare, G. J., Pardeshi, A. B. (2019). Anti-termite efficacy of Argemone mexicana L., For the control of indian white termite, Odontotermes obesus (ramb.). International Journal of Recent Scientific Research, 10(7), 33875-33879.
- Nas, M. N. (2004). In vitro studies on some natural beverages as botanical pesticides against *Erwinia amylovora* and *Curtobacterium flaccumfaciensis* subsp. Poinsettiae. *Turkish Journal of Agriculture and Forestry*, 28(1), 57-61.
- Nickle, W.R., & Welch, H.E. (1984). History development, and importance of insect nematology. In *Plant and insect nematodes*, (627-655).
- Ohara, S., Kato, A., Hayashi, Y., & Itou, Y. (1991). Chemical structure and biological activity of saponins. *Baiomasu Henkan KeikakuKenkyu Hokoku*, 27, 54–73.
- Ohmura, W., Doi, S., Aoyama, M., & Ohara, S. (2000). Antifeedant activity of flavonoids and related compounds against the subterranean termite *Coptotermes formosanus* Shiraki. *Journal of Wood Science*, *46*(2), 149-153. https://doi.org/10.1007/BF00777362
- Ohmura, W., Ohara, S., & Kato, A. (1997).Synthesis of triterpenoid saponins and their antitermitic activities. *Mokuzai Gakkaishi, 43*(10), 869-874.
- Onuorah, E. O. (2000). The wood preservative potentials of heartwood extracts of *Milicia excelsa* and *Erythrophleum suaveolens*. *Bioresource Technology*, 75(2), 171-173. https://doi.org/10.1016/S0960-

8524(99)00165-0

- Osbrink, W. L., Williams, K. S., Connick, W. J., Wright, M. S., & Lax, A. R. (2001). Virulence of bacteria associated with the Formosan subterranean termite (Isoptera: Rhinotermitidae) in New Orleans, LA. *Environmental Entomology*, *30*(2), 443-448. https://doi. org/10.1603/0046-225X-30.2.443
- Osipitan, A. A., Jegede, T. O., Adekanmbi, D. I., & Ogunbanwo, I. A. (2013). Assessment of Datura metel, local soap and garlic (*Allium sativum*) in the management of Termite (Termitidae: Isoptera). *Munis Entomology and Zoology*, 8(1), 407-414.
- Owusu, E. O., Akutse, K. S., & Afreh-Nuamah, K. (2008). Effect of some traditional plant components on the control of termites, *Macrotermes* spp (Isoptera: Termitidae). *African Journal of Science* and Technology, 9, 83-89.
- Pandey, P., Singha, L. P., & Singha, B. (2013).Colonization and antagonistic activity of entomopathogenic *Aspergillus* sp. against tea termite (*Microcerotermes beesoni* Snyder). *Current Science*, 105(9), 1216-1219.
- Patel, K. K., & Narasimhacharya, A. V. R. L. (2017). Anti-termite activity of certain plants against *Odontotermes obesus*. *Journal of Biopesticides*, 10(2), 120-129.
- Payne, C. C. (1982). Insect viruses as control agents. *Parasitology*, *84*(4), 35-77. https://doi.org/10.1017/S0031182000053609
- Pearce, M. J. (1997). Termites: biology & pest management. Cab International. https://www.cabdirect.org/cabdirect/ abstract/19971109940
- Peterson, C. J., & Ems-Wilson, J. (2003). Catnip essential oil as a barrier to subterranean termites (Isoptera: Rhinotermitidae) in the laboratory. *Journal of Economic Entomology*, *96*(4), 1275-1282. https://doi.org/10.1093/jee/96.4.1275
- Popiel, I., & Hominick, W. M. (1992). Nematodes as biological control agents: Part II. Advances in Parasitology, (31), 381-433.Academic Press. https://doi.org/10.1016/S0065-308X(08)60025-1
- Quarles, W., (1999). Non-toxic control of drywood termites. IPM practitioner: the newsletter of integrated pest management. https://agris.fao.org/agris-search/search.do?recordID=US201302910564
- Raina, Å., Bland, J., Doolittle, M., Lax, A., Boopathy, R., & Folkins, M. (2007). Effect of orange oil extract on the Formosan subterranean termite (Isoptera: Rhinotermitidae). *Journal of Economic Entomology*, 100(3), 880-885. https://doi.org/10.1093/jee/100.3.880
- Rajagopal, D., (2002). 33 economically important termite species in India. *Sociobiology*, 40(1), 33-46.
- Rajashekar, Y., Bakthavatsalam, Ν., & Shivanandappa, Τ. (2012). Botanicals as grain protectants. *Psyche*, *2012*. https://doi. org/10.1155/2012/646740
- Rasib, K. Z., Arif, A., Aihetasham, A., & Alvi, D. A. (2017). Bioactivity of some plant extracts against termite *Odontotermes obesus* (Rambur) (Blattodea: Termitidae). *Journal of Biodiversity, Bio-Prospecting and Development*, 4(167), 2376-0214.
- Rath, A. C., & Tidbury, C. A. (1996). Susceptibility of *Coptotermes* acinaciformis (Isoptera: Rhinotermitidae) and *Nasutitermes exitiosus* (Isoptera: Termitidae) to two commercial isolates of *Metarhizium* anisopliae. Sociobiology (USA). https://agris.fao.org/agris-search/ search.do?recordID=US9626938
- Rosengaus, R. B., & Traniello, J. F. (2001).Disease susceptibility and the adaptive nature of colony demography in the dampwood termite *Zootermopsis angusticollis*. *Behavioral Ecology and Sociobiology*, *50*(6), 546-556. https://doi.org/10.1007/s002650100394
- Rosengaus, R. B., Maxmen, A. B., Coates, L. E., & Traniello, J. F. (1998). Disease resistance: a benefit of sociality in the dampwood termite *Zootermopsis angusticollis* (Isoptera: Termopsidae). *Behavioral Ecology and Sociobiology*, 44(2), 125-134. https://doi.org/10.1007/ s002650050523
- Rosengaus, R. B., Traniello, J. F., Chen, T., Brown, J. J., & Karp, R. D. (1999). Immunity in a social insect. *Naturwissenschaften, 86*(12), 588-591. https://doi.org/10.1007/s001140050679
- Sahay, N. S., Prajapati, C. J., Panara, K. A., Patel, J. D., & Singh, P. K. (2014). Anti-termite potential of plants selected from the SRISTI database of Grassroots Innovations. *Journal of Biopesticides*, 7, 164.
- Sakasegawa, M., Hori, K., & Yatagai, M. (2003). Composition and antitermite activities of essential oils from *Melaleuca* species. *Journal of Wood Science*, 49(2), 181-187. https://doi. org/10.1007/s100860300029
- Scheffrahn, R. H., & Su, N. Y. (1987). Structure/activity relationships of

2-haloalkanoic acids and their esters as antitermitic agents against formosan subterranean termites (Isoptera: Rhinotermitidae). *Journal of Economic Entomology*, *80*(2), 312-316. https://doi.org/10.1093/jee/80.2.312

- Singh, N., & Sushilkumar, A. (2008). Anti termite activity of Jatropha curcas Linn. biochemicals. Journal of Applied Sciences and Environmental Management, 12(3). https://doi.org/10.4314/jasem.v12i3.55498
- Singha, D., Singha, B., & Dutta, B. K. (2010).Ultrastructural details of the morphological changes in termite (*Microtermes obesi* Holmgren) pest of tea exposed to entomopathogenic fungi in vitro. Assam University Journal of Science and Technology, 5(1), 100-104.

Smith, K.M., (1967). Insect virology Academic New York, 256.

- Smythe, R. V., & Coppel, H. C. (1965). The susceptibility of *Reticulitermes flavipes* (Kollar) and other termite species to an experimental preparation of *Bacillus thuringiensis* Berliner. *Journal of Invertebrate Pathology*, 7(4), 423-426. https://doi.org/10.1016/0022-2011(65)90116-3
- Staples, J. A., & Milner, R. J. (2000). A laboratory evaluation of the repellency of *Metarhizium anisopliae* conidia to *Coptotermes lacteus* (Isoptera: Rhinotermitidae). *Sociobiology*, *36*(1), 133-148.
- Su, N. Y., & Scheffrahn, R. H. (1993). Laboratory evaluation of two chitin synthesis inhibitors, hexaflumuron and diflubenzuron, as bait toxicants against Formosan and eastern subterranean termites (Isoptera: Rhinotermitidae). *Journal of Economic Entomology*, 86(5), 1453-1457. https://doi.org/10.1093/jee/86.5.1453
- Tapwal, A., Sharma, Y. P., & Lakhanpal, T. N. (2005). Use of biocontrol agents against white root rot of apple. *Journal of Mycology and Plant Pathology*, 35, 67-69.
- Tascioglu, C., Yalcin, M., de Troya, T., and Sivrikaya, H. (2012).Termiticidal properties of some wood and bark extracts used as wood preservatives. *BioResources*, 7(3), 2960-2969.
- Toumanoff, C., & Toumanoff, C. (1959). Les épizooties dues à Serratia marcescens Bizio chez un termite (*Reticulitermes santonensis* de Feytaud). Comptes Rendus Hébdomadaires de l'Academie Agricole Française, 45, 216-218.
- UNEP/FAO/Global IPM Facility Expert Group on Termite Biology and Management. (2000). Finding alternatives to persistent organic pollutants (POPs) for termite management. Online at: www.chem. unep.ch/pops/termites/termite_ch4.htm pdf
- Upadhyay, R., Jaiswal, G., & Ahmad, S. (2010). Anti-termite efficacy of *Capparis decidua* and its combinatorial mixtures for the control of Indian white termite *Odontotermes obesus* (Isoptera: Odontotermitidae) in Indian soil. *Journal of Applied Sciences and*

Environmental Management, 14(3). https://doi.org/10.4314/jasem. v14i3.61475

- US e-CFR, US Electronic Code of Federal Regulations, (2008). 40 CFR 158 Subparts U and V. Washington DC: US Office of the Federal Register.
- US EPA Pesticides, Us Environmental Protection Agency, Regulating Pesticides, (2008). What are biopesticides? Washington, DC: US Environmental Protection Agency.
- Verma, M., Pradhan, S., Sharma, S., Naik, S. N., & Prasad, R. (2011).Efficacy of karanjin and phorbol ester fraction against termites (*Odontotermes obesus*). *International Biodeterioration and Biodegradation*, 65(6), 877-882. https://doi.org/10.1016/j.ibiod.2011.05.007
- Verma, M., Sharma, S., and Prasad, R. (2009). Biological alternatives for termite control: a review. *International Biodeterioration* and Biodegradation, 63(8), 959-972. https://doi.org/10.1016/j. ibiod.2009.05.009
- Verma, R. K., & Verma, S. K. (2006). Phytochemical and termiticidal study of *Lantana camara* var. aculeata leaves. *Fitoterapia*, 77(6), 466-468. https://doi.org/10.1016/j.fitote.2006.05.014
- Verma, S. K., Verma, R. K., and Saxena, K. D. (2005). Termiticidal triterpenoid from leaves of *Lantana camara* var. aculeata. *Journal-institution of Chemists India*, 77(1), 20.
- Wright, M. S., & Lax, A. R. (2013).Combined effect of microbial and chemical control agents on subterranean termites. *Journal of Microbiology*, 51(5), 578-583. https://doi.org/10.1007/s12275-013-2628-5
- Yu, H., Gouge, D. H., & Baker, P. (2006). Parasitism of subterranean termites (Isoptera: Rhinotermitidae: Termitidae) by entomopathogenic nematodes (Rhabditida: Steinernematidae; Heterorhabditidae). *Journal of Economic Entomology*, 99(4), 1112-1119. https://doi.org/10.1093/jee/99.4.1112
- Zhu, B. C., Henderson, G., Chen, F., Fei, H., & Laine, R. A. (2001). Evaluation of vetiver oil and seven insect-active essential oils against the Formosan subterranean termite. *Journal of Chemical Ecology*, 27(8), 1617-1625. https://doi.org/10.1023/A:1010410325174
- Zhu, B. C., Henderson, G., Chen, F., Maistrello, L., & Laine, R. A. (2001). Nootkatone is a repellent for Formosan subterranean termite (*Coptotermes formosanus*). *Journal of Chemical Ecology*, 27(3), 523-531. https://doi.org/10.1023/A:1010301308649
- Zubair, M., Hassan, S., Rizwan, K., Rasool, N., Riaz, M., Zia-Ul-Haq, M., & De Feo, V. (2013). Antioxidant potential and oil composition of *Callistemon viminalis* leaves. *The Scientific World Journal*, 2013. https://doi.org/10.1155/2013/489071